# Salvajor Model MSS & MSS-LD

## **MANUAL START/STOP**

PRE-WIRED CONTROL PANEL FOR MODELS: 75 - 100 - 150 - 200 - 300 - 500 - 750

### **SPECIFICATIONS**

- NEMA 4 Stainless Steel **Corrosion-Resistant Enclosure**
- Magnetic Contactor
- Start/Stop Push Buttons
- Terminal Strip Connections

#### **OPTIONAL:**

■ Line Disconnect (LD)

#### **VOLTAGES AVAILABLE**

1-PHASE

115 VOLT, 208-230 VOLT

**3-PHASE** 

208-230 VOLT, 460 VOLT

**◆ SPECIFY EXACT OPERATING VOLTAGE ◆** 

#### **ACCESSORIES AVAILABLE**

■ #980104 Mounting Bracket for MSS & MSS-LD

(Specifications subject to change without notice) Current specification details may be found online at www.salvaior.com

#### **SAFETY FEATURE**

The MSS & MSS-LD controls include an operator safety feature that prevents automatic starting of the disposer after a power interruption. To re-start the disposer, the operator must push the START button.







**MSS-LD** 



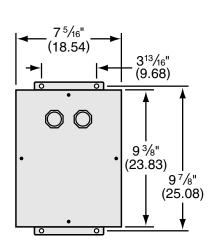


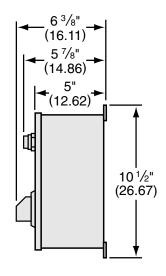


#### **MODEL MSS & MSS-LD DISPOSER CONTROL**

is for use with **Salvajor Models:** 75 - 100 - 150 - 200 -300 - 500 - 750 WEIGHT: 8 LBS.

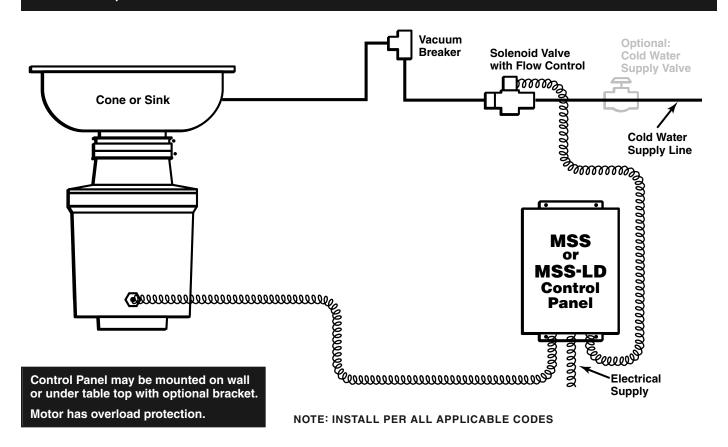


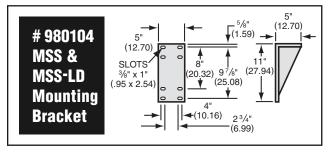




NOTE: Dimensions in parenthesis are in centimeters

# Typical Installation Diagram of Salvajor Model MSS & MSS-LD Control Panel with Disposer





NOTE: Dimensions in parenthesis are in centimeters

Item Numbers for Ordering			
CONTROL MODEL	VOLTAGE	PHASE	ITEM NO.
MSS	115	1	MSS 4
	208 or 230	1	MSS 5
	208 or 230	3	MSS 7
	460	3	MSS 9
MSS-LD	115	1	MSSLD 4
	208 or 230	1	MSSLD 5
	208 or 230	3	MSSLD 7
	460	3	MSSLD 9

**◆ SPECIFY EXACT OPERATING VOLTAGE ◆** 



The Salvajor Company 4530 East 75th Terrace Kansas City, Missouri 64132-2081, USA

1-800-SALVAJOR

(816) 363-1030

FAX: 1-800-832-9373

www.salvajor.com

Email: sales@salvajor.com

service@salvajor.com

Manufacturers of Commercial Food Waste Disposing Systems since 1944